

### Shareholding Pattern of Markolines Pavement Technologies Limited before merger (without PAN) as on 31st March, 2025

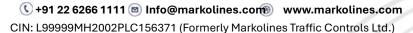
### Table I - SUMMARY STATEMENT HOLDING OF SPECIFIED SECURITIES

Cat e gor y (I)	Category of shareholder (II)	No.s of Share holder s (III)	No. of fully paid up equity Share held (IV)	No.s of Partl y paid- up equit y Shar e held (V)	No. of shares underlyin g Deposito ry Receipts (VI)	Total nos. shares held (VII)= (IV)+(V)+( VI)	Shareholdi ng as a % of total no. of shares (calculated as per SCRR,1957 ) (VIII) As a % of (A+B+C2)	1	held in ea seci	Votting Rigi Ich class of Urities IX)		No. of Shares Underlyin g Outstatin g convertib le securitie s (includin g Warrants ) (X)	Shareholdi ng, as a % assuming full conversion of convertible securities( as a % of diluted share capital) (XI)=(VII)+(X ) As a % of	Numk Lock sha (X No. (a)	ed in res	pled oth encu	nber of nares lged or erwise umbere d XIII)  As a % of	Number of equity shares held in dematerializ ed form (XIV)
								Class Equity x	Class Other s y	Total			(A+B+C2)	, ,	total share s held (b)	(a)	total share s held (b)	
(A)	Promoter & Promoter Group	19	127930 95	0	0	12793095	58.1385	127930 95	0	127930 95	58.138 5	0	58.1385	0	0.0000	0	0.000	12793095
(B)	Public	2163	921142 5	0	0	9211425	41.8615	921142 5	0	921142 5	41.861 5	0	41.8615	289700 0	31.450 1	0	0	9211425
(C)	Non Promoter-Non Public	0	0	0	0	0	0	0	0	0	0.0000	0	0.0000	0	0.0000	NA	NA	0
(C1 )	Shares underlying DRs	0	0	0	0	0	NA	0	0	0	0.0000	0	0.0000	0	0.0000	NA	NA	0
(C2 )	Shares held by Employee Trusts	0	0	0	0	0	0	0	0	0	0.0000	0	0.0000	0	0.0000	NA	NA	0
	Total	2182	220045 20	0	0	22004520		220045 20	0	220045 20	100.00 00	0	100.0000	289700 0	13.165 5			22004520



### Table II - STATEMENT SHOWING SHAREHOLDING PATTERN OF THE PROMOTER AND PROMOTER GROUP

	Category & Name of the shareholders (I)	Entit Y Type	PA N (II)	No of Share holder S (III)	No of fully paid up equity Shares held (IV)	Partl y paid- up equit y Shar e held (V)	No. of shares underlyin g Depositor y Receipts (VI)	Total nos. shares held (VII)= (IV)+(V)+(V I)	Shareholdin g % calculated as per SCRR,1957 As a % of (A+B+C2) (VIII)		held in ea sec	Voting Righ ach class of urities IIX)	Total as a	No. of Shares Underlyin g Outstatin g convertibl e securities (including Warrants) (X)	Shareholdin g, as a % assuming full conversion of convertible securities( as a % of diluted share capital)	Loc	mber of cked in hares (XII)	Si pled oth ence	mber of hares dged or erwise umbere d (XIII)	Number of equity shares held in dematerializ ed form (XIV)
										Class Equity	Class Other s	Total	% of (A+B+ C)		(XI)=(VII)+(X) As a % of (A+B+C2)	No (a)	As a % of total share s held (b)	No (a)	As a % of total share s held (b)	
1	Indian																			
(a )	Individuals/Hin	ıdu undi	vided F	amily																
	SANJAY B PATIL			1	5735200	0	0	5735200	26.0637	5735200	0	5735200	26.0637	0	26.0637	0	0.000	0	0.000	5735200
	KARAN ATUL BORA			1	1414400	0	0	1414400	6.4278	1414400	0	1414400	6.4278	0	6.4278	0	0.000	0	0.000	1414400
	Total			2	7149600	0	0	7149600	32.4915	7149600	0	7149600	32.4915	0	32.4915	0	0.000	0	0.000	7149600
(b )	Central Govern	nment/St	ate Go	vernment(	(s)															
				0	0	0	0	0	0.0000	0	0	0	0.0000	0	0.0000	0	0.000	0	0.000	0
	Total			0	0	0	0	0	0.0000	0	0	0	0.0000	0	0.0000	0	0.000	0	0.000	0
(c )	Financial Instit	utions/E	anks																	









		0	0	0	0	0	0.0000	0	0	0	0.0000	0	0.0000	0	0.000	0	0.000	0
Total		0	0	0	0	0	0.0000	0	0	0	0.0000	0	0.0000	0	0.000	0	0.000	0
(d Any Oth	ner(DIRECTORS RELA	TIVES)			·													
SAPHAL VIJAY OSWAL		1	694720	0	0	694720	3.1572	694720	0	694720	3.1572	0	3.1572	0	0.000	0	0.000	694720
VIJAY RATANO D OSWA		1	3200	0	0	3200	0.0145	3200	0	3200	0.0145	0	0.0145	0	0.000	0	0.000	3200
RAJESH RATANO D OSWA	CHAN	1	69120	0	0	69120	0.3141	69120	0	69120	0.3141	0	0.3141	0	0.000	0	0.000	69120
KIRTI RATANO D OSWA	CHAN AL	1	1342080	0	0	1342080	6.0991	1342080	0	1342080	6.0991	0	6.0991	0	0.000 0	0	0.000	1342080
MARKOI S INFRA PRIVATE LIMITED	LINE A E	1	160	0	0	160	0.0007	160	0	160	0.0007	0	0.0007	0	0.000	0	0.000	160
Patil Kirtinand Sanjay		1	743360	0	0	743360	3.3782	743360	0	743360	3.3782	0	3.3782	0	0.000	0	0.000	743360
JAYA VI OSWAL		1	1389760	0	0	1389760	6.3158	1389760	0	1389760	6.3158	0	6.3158	0	0.000	0	0.000	1389760
AVINASI BHANUI PATIL		1	1920	0	0	1920	0.0087	1920	0	1920	0.0087	0	0.0087	0	0.000	0	0.000	1920
SUNIL SHANKA O POWE		1	160	0	0	160	0.0007	160	0	160	0.0007	0	0.0007	0	0.000	0	0.000	160
NIYAZAI D SHARIFI N MOMI	UDDI	1	13110	0	0	13110	0.0596	13110	0	13110	0.0596	0	0.0596	0	0.000	0	0.000	13110
GEETA KAPOOF		1	1600	0	0	1600	0.0073	1600	0	1600	0.0073	0	0.0073	0	0.000	0	0.000	1600
RAHUL RAMKRI A MODA		1	160	0	0	160	0.0007	160	0	160	0.0007	0	0.0007	0	0.000	0	0.000	160

Registered Office: 502, Wing-A, Shree Nand Dham, Sector 11, CBD Belapur, Navi Mumbai 400614 Maharashtra, India Corporate Office: 6th Floor, Wing-A, Shree Nand Dham, Sector 11, CBD Belapur, Navi Mumbai 400614 Maharashtra,

(C) +91 22 6266 1111 (E) Info@markolines.com www.markolines.com CIN: L99999MH2002PLC156371 (Formerly Markolines Traffic Controls Ltd.)







Sangram Vasantrao Gaikwad	1	2240	0	0	2240	0.0102	2240	0	2240	0.0102	0	0.0102	0	0.000	0	0.000	2240
Pallavi Dhananjay Pawar	1	489280	0	0	489280	2.2235	489280	0	489280	2.2235	0	2.2235	0	0.000	0	0.000	489280
Vishwajit Vasantrao Gaikwad	1	2240	0	0	2240	0.0102	2240	0	2240	0.0102	0	0.0102	0	0.000	0	0.000	2240
KUNAL ATUL BORA	1	347665	0	0	347665	1.5800	347665	0	347665	1.5800	0	1.5800	0	0.000	0	0.000	347665
Sanskruti Pawar	1	542720	0	0	542720	2.4664	542720	0	542720	2.4664	0	2.4664	0	0.000	0	0.000	542720
Total	17	5643495	0	0	5643495	25.6470	5643495	0	5643495	25.6470	0	25.6470	0	0.000	0	0.000	5643495
Sub-Total (A)(1	19	1279309 5	0	0	12793095	58.1385	1279309 5	0	1279309 5	58.1385	0	58.1385	0	0.000	0	0.000	12793095
Foreign																	
Individuals(Non-Reside	nt Individuals/Fo	oreign Individ	duals)														
	0	0	0	0	0	0.0000	0	0	0	0.0000	0	0.0000	0	0.000	0	0.000	0
Total	0	0	0	0	0	0.0000	0	0	0	0.0000	0	0.0000	0	0.000	0	0.000	0
Institutions	·																
	0	0	0	0	0	0.0000	0	0	0	0.0000	0	0.0000	0	0.000	0	0.000	0
Total	0	0	0	0	0	0.0000	0	0	0	0.0000	0	0.0000	0	0.000	0	0.000	0
Sub-Total (A)(2	0	0	0	0	0	0.0000	0	0	0	0.0000	0	0.0000	0	0.000	0	0.000	0
Total Shareholdin g of Promoters	19	1279309 5	0	0	12793095	58.1385	1279309 5	0	1279309 5	58.1385	0	58.1385	0	0.000	0	0.000	12793095

Details of Shares which remain unclaimed may be given hear along with details such as number of shareholders, outstanding shares held in demat/unclaimed suspense account, voting rights which are frozen etc.

#### Note

(1) PAN would not be displayed on website of Stock Exchange(s).

(2) The term "Encumbrance" has the same meaning as assigned under regulation 28(3) of SEBI (Substantial Acquisition of Shares and Takeovers) Regulations, 2011.

Registered Office: 502, Wing-A, Shree Nand Dham, Sector 11, CBD Belapur, Navi Mumbai 400614 Maharashtra, India Corporate Office: 6th Floor, Wing-A, Shree Nand Dham, Sector 11, CBD Belapur, Navi Mumbai 400614 Maharashtra,

(C) +91 22 6266 1111 (a) Info@markolines.com www.markolines.com

CIN: L99999MH2002PLC156371 (Formerly Markolines Traffic Controls Ltd.)





### Table III - STATEMENT SHOWING SHAREHOLDING PATTERN OF THE PUBLIC SHAREHOLDER

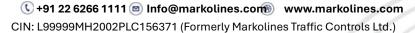
	Category & Name of the shareholders (I)	PA N (II)	No.s of Shar e hold ers (III)	No. of fully paid up equit y Share held (IV)	Part ly paid -up equi ty Sha re held (V)	No.s of shares underly ing Deposit ory Receipt s (VI)	Total nos. shares held (VII)= (IV)+(V)+ (VI)	Sharehol ding % calculate d as per SCRR,19 57) As a % of (A+B+C2) (VIII)		eld in ea secu	oting Ri ch class rrities X)		No. of Shares Underly ing Outstati ng converti ble securiti es	Total Sharehol ding, as a % assuming full conversio n of convertibl	Lock sha		Numbe Shar pledge otherw encumb (XIII	es ed or vise pered	Number of equity shares held in dematerial ized form (XIV)	Share	ategoriza shares (XV) eholding ( aares) und	(No. of
									N	o of Voti Rights	ng	Total as a % of Total	(includi ng Warrant s) (X)	e securities ( as a percentag e						Sub- categ ory (i)	Sub- categ ory (ii)	Sub- categ ory (iii)
									Class Equit y x	Clas s Othe rs y	Total	Votin g Right s	(2)	of diluted share capital) (XI)=(VII)+ (X) As a % of (A+B+C2)	No. (a)	As a % of total shar es held (b)	No. (Not applica ble) (a)	As a % of total shar es held (b)				
1	Institutions (Don	nestic	:)															1				
(a )	Mutual Funds		0	0	0	0	0	0.0000	0	0	0	0.000	0	0.0000	0	0.000	NA	NA	0			
(b	Venture Capital Funds		0	0	0	0	0	0.0000	0	0	0	0.000	0	0.0000	0	0.000	NA	NA	0			
(c )	Alternate Investr	ment	0	0	0	0	0	0.0000	0	0	0	0.000	0	0.0000	0	0.000	NA	NA	0			
(d )	Banks		0	0	0	0	0	0.0000	0	0	0	0.000	0	0.0000	0	0.000	NA	NA	0			
(e )	Insurance Companies		0	0	0	0	0	0.0000	0	0	0	0.000	0	0.0000	0	0.000	NA	NA	0			
(f)	Provident / Pens Funds	sion	0	0	0	0	0	0.0000	0	0	0	0.000	0	0.0000	0	0.000	NA	NA	0			
(g )	Asset Reconstruction Companies		0	0	0	0	0	0.0000	0	0	0	0.000	0	0.0000	0	0.000	NA	NA	0			







(h )	Sovereign Wealth Funds	0	0	0	0	0	0.0000	0	0	0	0.000	0	0.0000	0	0.000 0	NA	NA	0	
(i)	NBFCs registered with RBI	0	0	0	0	0	0.0000	0	0	0	0.000	0	0.0000	0	0.000	NA	NA	0	
(j)	Other Financial Institutions	0	0	0	0	0	0.0000	0	0	0	0.000	0	0.0000	0	0.000	NA	NA	0	
	SUB TOTAL (B)(1)	0	0	0	0	0	0.0000	0	0	0	0.000	0	0.0000	0	0.000	NA	NA	0	
2	Institutions (Foreign)																		
(a	Foreign Direct Investment	0	0	0	0	0	0.0000	0	0	0	0.000	0	0.0000	0	0.000	NA	NA	0	
(b	Foreign Venture Capital Investors	0	0	0	0	0	0.0000	0	0	0	0.000	0	0.0000	0	0.000	NA	NA	0	
(c )	Foreign Sovereign Wealth Funds	0	0	0	0	0	0.0000	0	0	0	0.000	0	0.0000	0	0.000	NA	NA	0	
(d )	Foreign Portfolio Investors Category I	1	40000	0	0	40000	0.1818	40000	0	40000	0.181 8	0	0.1818	0	0.000	NA	NA	40000	
(e )	Foreign Portfolio Investors Category II	0	0	0	0	0	0.0000	0	0	0	0.000	0	0.0000	0	0.000	NA	NA	0	
(f)	OVERSEAS DEPOSITORIES (Holding DRs) (Balancing Figure)	0	0	0	0	0	0.0000	0	0	0	0.000	0	0.0000	0	0.000 0	NA	NA	0	
	SUB TOTAL (B)(2)	1	40000	0	0	40000	0.1818	40000	0	40000	0.181 8	0	0.1818	0	0.000	NA	NA	40000	
3	Central Government / S	tate Go	vernment	t															
(a )	Central Government / President of India	0	0	0	0	0	0.0000	0	0	0	0.000	0	0.0000	0	0.000	NA	NA	0	
(b	State Government / Governor	0	0	0	0	0	0.0000	0	0	0	0.000	0	0.0000	0	0.000	NA	NA	0	
(c )	Central/State Govt. shareholding by Cos or Bodies Corp	0	0	0	0	0	0.0000	0	0	0	0.000	0	0.0000	0	0.000	NA	NA	0	
	SUB TOTAL (B)(3)	0	0	0	0	0	0.0000	0	0	0	0.000	0	0.0000	0	0.000	NA	NA	0	
4	Non-institutions																		
(a )	Associate Companies / Subsidiaries	0	0	0	0	0	0.0000	0	0	0	0.000	0	0.0000	0	0.000	NA	NA	0	







(b )	Directors And their relatives (Non-Promoter)	0	0	0	0	0	0.0000	0	0	0	0.000	0	0.0000	0	0.000 0	NA	NA	0	
(c )	Key Managerial Personnel	0	0	0	0	0	0.0000	0	0	0	0.000	0	0.0000	0	0.000 0	NA	NA	0	
(d )	Relatives of Promoters (Non- Promoter)	0	0	0	0	0	0.0000	0	0	0	0.000	0	0.0000	0	0.000	NA	NA	0	
(e )	Trusts (Non- Promoter)	0	0	0	0	0	0.0000	0	0	0	0.000	0	0.0000	0	0.000 0	NA	NA	0	
(f)	Investor Education and Protection Fund(IEPF)	0	0	0	0	0	0.0000	0	0	0	0.000	0	0.0000	0	0.000	NA	NA	0	
(g )	Individuals - i. Individual shareholders holding nominal share capital up to Rs. 2 lakhs.	1846	34833 00	0	0	3483300	15.8299	34833 00	0	34833 00	15.82 99	0	15.8299	48480 0	13.91 78	NA	NA	3483300	
(h )	INDIVIDUAL - ii. Individual shareholders holding nominal share capital in excess of Rs. 2 lakhs.	54	34003 00	0	0	3400300	15.4527	34003 00	0	34003 00	15.45 27	0	15.4527	19674 00	57.85 96	NA	NA	3400300	
	KARAN KAPOOR	1	42320 0	0	0	423200	1.9232	42320 0	0	42320 0	1.923 2	0	1.9232	0	0.000	0	0	423200	
	RAHUL JHUNJHUNWA LA	1	30925 0	0	0	309250	1.4054	30925 0	0	30925 0	1.405	0	1.4054	0	0.000	0	0	309250	
(i)	NON RESIDENT INDIANS (NRIs)	57	16385 0	0	0	163850	0.7446	16385 0	0	16385 0	0.744 6	0	0.7446	45600	27.83 03	NA	NA	163850	
(j)	FOREIGN NATIONALS	0	0	0	0	0	0.0000	0	0	0	0.000	0	0.0000	0	0.000	NA	NA	0	
(k )	Foreign Companies	0	0	0	0	0	0.0000	0	0	0	0.000	0	0.0000	0	0.000 0	NA	NA	0	
(I)	BODIES CORPORATE	79	14082 50	0	0	1408250	6.3998	14082 50	0	14082 50	6.399 8	0	6.3998	31680 0	22.49 60	NA	NA	1408250	
	QUANTUMGR OWTH PARTNERS LLP	1	30400 0	0	0	304000	1.3815	30400 0	0	30400 0	1.381 5	0	1.3815	0	0.000 0	0	0	304000	

Registered Office: 502, Wing-A, Shree Nand Dham, Sector 11, CBD Belapur, Navi Mumbai 400614 Maharashtra, India Corporate Office: 6th Floor, Wing-A, Shree Nand Dham, Sector 11, CBD Belapur, Navi Mumbai 400614 Maharashtra,

CIN: L99999MH2002PLC156371 (Formerly Markolines Traffic Controls Ltd.)







( m )	Any Other(CLEARING MEMBER)	4	17932 5	0	0	179325	0.8149	17932 5	0	17932 5	0.814 9	0	0.8149	0	0.000	NA	NA	179325		
( m )	Any Other(HINDU UNDIVIDED FAMILY)	122	53640 0	0	0	536400	2.4377	53640 0	0	53640 0	2.437 7	0	2.4377	82400	15.36 17	NA	NA	536400		
	SUB TOTAL (B)(4)	2162	91714 25	0	0	9171425	41.6797	91714 25	0	91714 25	41.67 97	0	41.6797	28970 00	31.58 72	NA	NA	9171425		
	Total Public Shareholding (B) = (B)(1)+(B)(2)+( B)(3)	2163	92114 25	0	0	9211425	41.8615	92114 25	0	92114 25	41.86 15	0	41.8615	28970 00	31.45 01	0	NA	9211425		

Details of the shareholders acting as persons in Concert including their Shareholding (No. and %): 0

Details of Shares which remain unclaimed may be given here along with details such as number of shareholders, outstanding shares held in demat/unclaimed suspense account, voting rights which are frozen etc.

#### Note:

- (1) PAN would not be displayed on website of Stock Exchange(s).
- (2) The above format needs to be disclosed along with the names of the shareholders holding 1% or more than 1% of shares of the listed entity. Column no. (XIII) is not applicable in the above format.
- (3) W.r.t. the information pertaining to Depository Receipts, the same may be disclosed in the respective columns to the extent information available and the balance to be disclosed as held by custodian.
- (4) Categorization and disclosure of each shareholder category should be carried out in the order prescribed in the above format. If a shareholder is falling under more than one category, then the same shall be classified in the category falling first in the order prescribed in the above format. Shareholding under
- any of the categories shall be unique and will not be duplicated under multiple categories.
- (5) Sub-categorization of shares under column no. (XV) will be based on shareholding (no. of shares) under the following sub-categories:
- (i) Shareholders who are represented by a nominee Director on the board of the listed entity or have the right to nominate a representative (i.e. Director) on the board of the listed entity.
- (ii) Shareholders who have entered into shareholder agreement with the listed entity.
- (iii) Shareholders acting as persons in concert with promoters.





#### Table IV - STATEMENT SHOWING SHAREHOLDING PATTERN OF THE NON PROMOTER - NON PUBLIC SHAREHOLDER

	Category & Name of the shareholders (I)	PA N (II)	No. of Share holder s (III)	No. of fully paid up equit y Share held (IV)	Partly paid- up equit y Share held (V)	No.s of shares underlyin g Depositor y Receipts (VI)	Total no. shares held (VII)= (IV)+(V)+(VI	Shareholdin g % calculated as per SCRR,1957) As a % of (A+B+C2) (VIII)	ŀ		ch class rities X)	Total as a	No. of Shares Underlyin g Outstating convertibl e securities (including Warrants) (X)	Total Shareholdin g, as a % assuming full conversion of convertible securities( as a % of diluted	Loc	mber of cked in hares (XII)	Sha pledg othe encun	ber of ares ged or rwise nbered (III)	Number of equity shares held in dematerialize d form (XIV)
									Class Equit y x	Class Other s y	Tota I	% of (A+B+C )		share capital) (XI)=(VII)+(X) As a % of (A+B+C2)	No (a)	As a % of total share s held (b)	No. (Not applicable ) (a)	As a % of total shares held (Not applicable ) (b)	
1	Custodian/DR Ho	older																	
I	0		0	0	0	0	0	0.0000	0	0	0	0.0000	0	0.0000	0	0.000	NA	NA	0
	Total Non Promoter- Non Public Shareholding (C)=(C)(1)+(C)( 2) ofe		0	0	0	0	0	0.0000	0	0	0	0.0000	0	0.0000	0	0.000	NA	NA	0

(1) PAN would not be displayed on website of Stock Exchange(s).

(2) The above format needs to disclose bame of all holders holding more than 1% of total number of shares.

(3) W.r.t. the information pertaining to Depository Receipts, the same may be disclosed in the respective columns to the extent information available.



#### Table V - STATEMENT SHOWING DETAILS OF SIGNIFICANT BENEFICIAL OWNERS

Sr. No	Details of	the significant owner (I)	t beneficial	Details o	of the register (II)	ed owner					orting	Date of creation / acquisition of significant beneficial
	Name	PAN/Passport No. in case of a foreign national	Nationality	Name	PAN/Passport No. in case of a foreign national	Nationality	Shares %	Voting rights %	Rights on distributable dividend or any other distribution	Exercise of control	Exercise of significant influence	interest* (IV)

#### Annexure - B

Table VI	- Statement Showing Foreign Ownership	Limit
	Board approved limits (%)	Limits utilized (%)
As on shareholding date	100	0.18
As on the end of previous 1st quarter	100	0.21
As on the end of previous 2nd quarter	100	0.21
As on the end of previous 3rd quarter	100	0.21
As on the end of previous 4th quarter	100	0.21

#### Notes :-

1) "Approved Limits (%)" means the limit approved by Board of Directors / shareholders of the Listed entity. In case the listed entity has no Board approved limit, provide details of sectoral / statutory cap prescribed by Government / Regulatory Authorities

Batil.





2) Details of Foreign ownership includes foreign ownership / investments as specified in Rule 2(s) of the Foreign Exchange Management (Non-debt Instruments) Rules, 2019, made under the Foreign Exchange Management Act, 1999.

For Markolines Pavement Technologies Limited

Sanjay Patil Managing Director

DIN: 00209052



### **Shareholding Pattern of Markolines Pavement Technologies Limited after merger (without PAN)**

### Table I - SUMMARY STATEMENT HOLDING OF SPECIFIED SECURITIES

Cat e gor y (I)	Category of shareholder (II)	No.s of Share holder s (III)	No. of fully paid up equity Share held (IV)	No.s of Partl y paid- up equit y Shar e held (V)	No. of shares underlyin g Deposito ry Receipts (VI)	Total nos. shares held (VII)= (IV)+(V)+( VI)	Shareholdi ng as a % of total no. of shares (calculated as per SCRR,1957) (VIII) As a % of (A+B+C2)	,	held in ea sec	Votting Righ ach class of urities IX)		No. of Shares Underlyin g Outstatin g convertib le securities (includin g Warrants) (X)	Shareholdin g, as a % assuming full conversion of convertible securities( as a % of diluted share capital) (XI)=(VII)+(X	Loc	mber of cked in hares (XII)	SI pled oth enco	nber of hares dged or erwise umbere d XIII)	Number of equity shares held in dematerializ ed form (XIV)
								Class Equity x	Class Other s y	Total	,		) As a % of (A+B+C2)	No (a)	As a % of total share s held (b)	No (a)	As a % of total share s held (b)	
(A)	Promoter & Promoter Group	19	2355080 0	0	0	23550800	61.43	2355080 0	0	2355080 0	61.43	0	61.43	0	0.000	0	0.000	23550800
(B)	Public	*	1478375 0	0	0	14783750	38.57	1478375 0	0	1478375 0	38.57	0	38.57	*	*	0	0	14783750
(C)	Non Promoter-Non Public	0	0	0	0	0	0	0	0	0	0.0000	0	0.0000	0	0.000	NA	NA	0
(C1	Shares underlying DRs	0	0	0	0	0	NA	0	0	0	0.0000	0	0.0000	0	0.000	NA	NA	0
(C2 )	Shares held by Employee Trusts	0	0	0	0	0	0	0	0	0	0.0000	0	0.0000	0	0.000	NA	NA	0
	Total	*	3833455 0	0	0	38334550		3833455 0	0	3833455 0	100.000 0	0	100.0000	*	*			38334550







### Table II - STATEMENT SHOWING SHAREHOLDING PATTERN OF THE PROMOTER AND PROMOTER GROUP

	Category & Name of the shareholders (I)	Entit Y Type	PA N (II)	No of Share holder s (III)	No of fully paid up equity Shares held (IV)	Partl y paid- up equit y Shar e held (V)	No. of shares underlyin g Depositor y Receipts (VI)	Total nos. shares held (VII)= (IV)+(V)+(V I)	Shareholdin g % calculated as per SCRR,1957 As a % of (A+B+C2) (VIII)		held in ea sec	Voting Righ ach class of urities IX)	Total as a % of	No. of Shares Underlyin g Outstatin g convertibl e securities (including Warrants) (X)	Shareholdin g, as a % assuming full conversion of convertible securities( as a % of diluted share capital)	Loc si	mber of cked in hares (XII)	Si pled oth ence	mber of hares dged or erwise umbere d (XIII)	Number of equity shares held in dematerializ ed form (XIV)
										Class Equity	Class Other s	Total	(A+B+ C)		(XI)=(VII)+(X) As a % of (A+B+C2)	No (a)	As a % of total share s held (b)	No (a)	As a % of total share s held (b)	
1	Indian																			
(a )	Individuals/Hin	du undi	vided F	amily																
	SANJAY B PATIL			1	8940091	0	0	8940091	23.32	8940091	0	8940091	23.32	0	23.32	0	0.000	0	0.000	8940091
	KARAN ATUL BORA			1	2746681	0	0	2746681	7.17	2746681	0	2746681	7.17	0	7.17	0	0.000	0	0.000	2746681
	Total			2	1168677 2	0	0	11686772	30.49	1168677 2	0	1168677 2	30.49	0	30.49	0	0.000	0	0.000	11686772
(b )	Central Govern	ment/St	ate Go	vernment(	(s)															
				0	0	0	0	0	0.0000	0	0	0	0.0000	0	0.0000	0	0.000	0	0.000	0
	Total			0	0	0	0	0	0.0000	0	0	0	0.0000	0	0.0000	0	0.000	0	0.000	0
(c )	Financial Instit	utions/E	Banks																	



	0	0	0	0	0	0.0000	0	0	0	0.0000	0	0.0000	0	0.000	0	0.000	0
Total	0	0	0	0	0	0.0000	0	0	0	0.0000	0	0.0000	0	0.000	0	0.000	0
(d Any Other(DIRECTOF	RS RELATIVES)																
SAPHALA VIJAY OSWAL	1	1221420	0	0	1221420	3.19	1221420	0	1221420	3.19	0	3.19	0	0.000	0	0.000	1221420
VIJAY RATANCHAN D OSWAL	1	56297	0	0	56297	0.15	56297	0	56297	0.15	0	0.15	0	0.000	0	0.000	56297
RAJESH RATANCHAN D OSWAL	1	158245	0	0	158245	0.41	158245	0	158245	0.41	0	0.41	0	0.000	0	0.000	158245
KIRTI RATANCHAN D OSWAL	1	2554564	0	0	2554564	6.66	2554564	0	2554564	6.66	0	6.66	0	0.000	0	0.000	2554564
MARKOLINE S INFRA PRIVATE LIMITED	1	160	0	0	160	0.000	160	0	160	0.000	0	0.000	0	0.000	0	0.000	160
Patil Kirtinandini Sanjay	1	2085985	0	0	2085985	5.44	2085985	0	2085985	5.44	0	5.44	0	0.000	0	0.000	2085985
JAYA VIJAY OSWAL	1	2631771	0	0	2631771	6.87	2631771	0	2631771	6.87	0	6.87	0	0.000	0	0.000	2631771
AVINASH BHANUDAS PATIL	1	2115	0	0	2115	0.01	2115	0	2115	0.01	0	0.01	0	0.000	0	0.000	2115
SUNIL SHANKARRA O POWER .	1	160	0	0	160	0.000	160	0	160	0.000	0	0.000	0	0.000	0	0.000	160
NIYAZAHME D SHARIFUDDI N MOMIN	1	13110	0	0	13110	0.03	13110	0	13110	0.03	0	0.03	0	0.000	0	0.000	13110
GEETA KAPOOR	1	1795	0	0	1795	0.00	1795	0	1795	0.00	0	0.00	0	0.000	0	0.000	1795
RAHUL RAMKRISHN A MODAK	1	160	0	0	160	0.000	160	0	160	0.000	0	0.000	0	0.000	0	0.000	160

Registered Office: 502, Wing-A, Shree Nand Dham, Sector 11, CBD Belapur, Navi Mumbai 400614 Maharashtra, India Corporate Office: 6th Floor, Wing-A, Shree Nand Dham, Sector 11, CBD Belapur, Navi Mumbai 400614 Maharashtra,

(C) +91 22 6266 1111 (E) Info@markolines.com www.markolines.com CIN: L99999MH2002PLC156371 (Formerly Markolines Traffic Controls Ltd.)





Sangram Vasantrao Gaikwad	1	2533	0	0	2533	0.01	2533	0	2533	0.01	0	0.01	0	0.000	0	0.000	2533
Pallavi Dhananjay Pawar	1	497905	0	0	497905	1.30	497905	0	497905	1.30	0	2.2235	0	0.000	0	0.000	497905
Vishwajit Vasantrao Gaikwad	1	2494	0	0	2494	0.01	2494	0	2494	0.01	0	0.01	0	0.000	0	0.000	2494
KUNAL ATUL BORA	1	1066415	0	0	1066415	2.78	1066415	0	1066415	2.78	0	2.78	0	0.000	0	0.000	1066415
Sanskruti Pawar	1	1568899	0	0	1568899	4.09	1568899	0	1568899	4.09	0	4.09	0	0.000	0	0.000	1568899
Total	17	1186402 8	0	0	11864028	30.95	1186402 8	0	1186402 8	30.95	0	30.95	0	0.000	0	0.000	11864028
Sub-Total (A)(1	19	2355080 0	0	0	23550800	61.43	2355080 0	0	2355080 0	61.43	0	61.43	0	0.000	0	0.000	23550800
Foreign																	
Individuals(Non-Resident	Individuals/Fo	reign Indivi	duals)														
	0	0	0	0	0	0.0000	0	0	0	0.0000	0	0.0000	0	0.000	0	0.000	(
Total	0	0	0	0	0	0.0000	0	0	0	0.0000	0	0.0000	0	0.000	0	0.000	C
Institutions	'	'	'	<u>'</u>	1		1		-		•						
	0	0	0	0	0	0.0000	0	0	0	0.0000	0	0.0000	0	0.000	0	0.000	C
Total	0	0	0	0	0	0.0000	0	0	0	0.0000	0	0.0000	0	0.000	0	0.000	0
Sub-Total (A)(2	0	0	0	0	0	0.0000	0	0	0	0.0000	0	0.0000	0	0.000	0	0.000	0
Total Shareholdin g of	19	2355080 0	0	0	23550800	61.43	2355080 0	0	2355080 0	61.43	0	61.43	0	0.000 0	0	0.000 0	23550800

Details of Shares which remain unclaimed may be given hear along with details such as number of shareholders, outstanding shares held in demat/unclaimed suspense account, voting rights which are frozen etc.

<sup>(1)</sup> PAN would not be displayed on website of Stock Exchange(s).
(2) The term "Encumbrance" has the same meaning as assigned under regulation 28(3) of SEBI (Substantial Acquisition of Shares and Takeovers) Regulations, 2011.



### Table III - STATEMENT SHOWING SHAREHOLDING PATTERN OF THE PUBLIC SHAREHOLDER\*

	Category & Name of the shareholders (I)	PA N (II)	No.s of Shar e hold ers (III)	No. of fully paid up equity Share held (IV)	Part ly paid -up equi ty Sha re held (V)	No.s of shares underly ing Deposit ory Receipt s (VI)	Total nos. shares held (VII)= (IV)+(V)+ (VI)	Sharehol ding % calculate d as per SCRR,19 57) As a % of (A+B+C2) (VIII)	he	eld in ead secu	oting Rig ch class o rities X)		No. of Shares Underly ing Outstati ng convert ible securiti es (includi ng Warrant s)	Total Sharehol ding, as a % assuming full conversio n of convertibl e securities (as a percentag	Numb Locke shai (XI	ed in res	Numbe Shar pledge otherv encumk (XIII	es d or vise bered	Number of equity shares held in dematerial ized form (XIV)	Share	ategoriza shares (XV) cholding ( lares) und sares) und categ ory (ii)	(No. of
1	Institutions (Do	omestic	c)						Class Equity x	Clas s Othe rs y	Total	Tota I Voti ng Righ ts	(X)	e of diluted share capital) (XI)=(VII)+ (X) As a % of (A+B+C2)	No. (a)	As a % of total shar es held (b)	No. (Not applica ble) (a)	As a % of total shar es held (b)			1.9	()
10	Mutual Funds		0	0	0	0		0.0000				0.00		0.0000	0	0.00	NA	NA	0			
(a )	Mutuai Funds		U	U	U	U	0	0.0000	0	0	0	0.00	0	0.0000	U	0.00	NA	NA	0			
(b	Venture Capital Funds	I	0	0	0	0	0	0.0000	0	0	0	0.00	0	0.0000	0	0.00	NA	NA	0			
(c )	Alternate Investment Fun	nds	0	0	0	0	0	0.0000	0	0	0	0.00	0	0.0000	0	0.00 00	NA	NA	0			
(d )	Banks		0	0	0	0	0	0.0000	0	0	0	0.00	0	0.0000	0	0.00 00	NA	NA	0			
(e )	Insurance Companies		0	0	0	0	0	0.0000	0	0	0	0.00	0	0.0000	0	0.00 00	NA	NA	0			
(f)	Provident / Pen Funds	sion	0	0	0	0	0	0.0000	0	0	0	0.00	0	0.0000	0	0.00 00	NA	NA	0			
(g )	Asset Reconstruction Companies	1	0	0	0	0	0	0.0000	0	0	0	0.00	0	0.0000	0	0.00 00	NA	NA	0			









(h	Sovereign Wealth	0	o	0	o	0	0.0000	0	0	o	0.00	0	0.0000	0	0.00	NA	NA	0		1
)	Funds							_			00				00					
(i)	NBFCs registered with RBI	0	0	0	0	0	0.0000	0	0	0	0.00 00	0	0.0000	0	0.00 00	NA	NA	0		
(j)	Other Financial Institutions	0	0	0	0	0	0.0000	0	0	0	0.00	0	0.0000	0	0.00	NA	NA	0		
	SUB TOTAL (B)(1)	0	0	0	0	0	0.0000	0	0	0	0.00	0	0.0000	0	0.00	NA	NA	0		
2	Institutions (Foreign)										,	•			•	•		•		
(a	Foreign Direct Investment	0	0	0	0	0	0.0000	0	0	0	0.00	0	0.0000	0	0.00	NA	NA	0		
(b	Foreign Venture Capital Investors	0	0	0	0	0	0.0000	0	0	0	0.00	0	0.0000	0	0.00 00	NA	NA	0		
(c )	Foreign Sovereign Wealth Funds	0	0	0	0	0	0.0000	0	0	0	0.00	0	0.0000	0	0.00 00	NA	NA	0		
(d )	Foreign Portfolio Investors Category I	0	0	0	0	0	0.0000	0	0	0	0.00	0	0.0000	0	0.00 00	NA	NA	0		
(e )	Foreign Portfolio Investors Category II	0	0	0	0	0	0.0000	0	0	0	0.00 00	0	0.0000	0	0.00 00	NA	NA	0		
(f)	OVERSEAS DEPOSITORIES (Holding DRs) (Balancing Figure)	0	0	0	0	0	0.0000	0	0	0	0.00	0	0.0000	0	0.00 00	NA	NA	0		
	SUB TOTAL (B)(2)	0	0	0	0	0	0.0000	0	0	0	0.00	0	0.0000	0	0.00 00	NA	NA	0		
3	Central Government /	State Go	vernmen	t																
(a )	Central Government / President of India	0	0	0	0	0	0.0000	0	0	0	0.00	0	0.0000	0	0.00 00	NA	NA	0		
(b	State Government / Governor	0	0	0	0	0	0.0000	0	0	0	0.00	0	0.0000	0	0.00 00	NA	NA	0		
(c )	Central/State Govt. shareholding by Cos or Bodies Corp	0	0	0	0	0	0.0000	0	0	0	0.00	0	0.0000	0	0.00 00	NA	NA	0		
	SUB TOTAL (B)(3)	0	0	0	0	0	0.0000	0	0	0	0.00	0	0.0000	0	0.00 00	NA	NA	0		
4	Non-institutions							<u> </u>							_				 	
(a )	Associate Companies / Subsidiaries	0	0	0	0	0	0.0000	0	0	0	0.00	0	0.0000	0	0.00 00	NA	NA	0		







(b	Directors And their relatives (Non-Promoter)	0	0	0	0	0	0.0000	0	0	0	0.00	0	0.0000	0	0.00 00	NA	NA	0		
(c	Key Managerial Personnel	0	0	0	0	0	0.0000	0	0	0	0.00	0	0.0000	0	0.00	NA	NA	0		
(d )	Relatives of Promoters (Non- Promoter)	0	0	0	0	0	0.0000	0	0	0	0.00	0	0.0000	0	0.00 00	NA	NA	0		
(e )	Trusts (Non- Promoter)	0	0	0	0	0	0.0000	0	0	0	0.00	0	0.0000	0	0.00 00	NA	NA	0		
(f)	Investor Education and Protection Fund(IEPF)	0	0	0	0	0	0.0000	0	0	0	0.00	0	0.0000	0	0.00 00	NA	NA	0		
(g )	Individuals - i. Individual shareholders holding nominal share capital up to Rs. 2 lakhs.	0	0	0	0	0	0.0000	0	0	0	0.00	0	0.0000	0	0.00	NA	NA	0		
(h )	INDIVIDUAL - ii. Individual shareholders holding nominal share capital in excess of Rs. 2 lakhs.	0	0	0	0	0	0.0000	0	0	0	0.00	0	0.0000	0	0.00	NA	NA	0		
		0	0	0	0	0	0.0000	0	0	0	0.00	0	0.0000	0	0.00	0	0	0		
		0	0	0	0	0	0.0000	0	0	0	0.00	0	0.0000	0	0.00	0	0	0		
(i)	NON RESIDENT INDIANS (NRIS)	0	0	0	0	0	0.0000	0	0	0	0.00	0	0.0000	0	0.00	NA	NA	0		
(j)	FOREIGN NATIONALS	0	0	0	0	0	0.0000	0	0	0	0.00	0	0.0000	0	0.00 00	NA	NA	0		
(k )	Foreign Companies	0	0	0	0	0	0.0000	0	0	0	0.00	0	0.0000	0	0.00 00	NA	NA	0		
(I)	BODIES CORPORATE	0	0	0	0	0	0.0000	0	0	0	0.00	0	0.0000	0	0.00 00	NA	NA	0		
		0	0	0	0	0	0.0000	0	0	0	0.00	0	0.0000	0	0.00	0	0	0		
( m )	Any Other(CLEARING MEMBER)	0	0	0	0	0	0.0000	0	0	0	0.00	0	0.0000	0	0.00	NA	NA	0		
		0	0	0	0	0	0.0000	0	0	0	0	0	0.0000	0	0	NA	NA	0		



( m )	Any Other(HINDU UNDIVIDED FAMILY)																			
	SUB TOTAL (B)(4)	0	0	0	0	0	0.0000	0	0	0	0	0	0.0000	0	0	NA	NA	0		
	Total Public Shareholding (B) = (B)(1)+(B)(2)+ (B)(3)	0	14783 750	0	0	1478375 0	38.57	14783 750	0	14783 750	38.5 7	0	38.57	14783 750	38.5 7	0	NA	14783750		

Details of the shareholders acting as persons in Concert including their Shareholding (No. and %): 0

Details of Shares which remain unclaimed may be given here along with details such as number of shareholders, outstanding shares held in demat/unclaimed suspense account, voting rights which are frozen etc.

#### Note:

- (1) PAN would not be displayed on website of Stock Exchange(s).
- (2) The above format needs to be disclosed along with the names of the shareholders holding 1% or more than 1% of shares of the listed entity. Column no. (XIII) is not applicable in the above format.
- (3) W.r.t. the information pertaining to Depository Receipts, the same may be disclosed in the respective columns to the extent information available and the balance to be disclosed as held by custodian.
- (4) Categorization and disclosure of each shareholder category should be carried out in the order prescribed in the above format. If a shareholder is falling under more than one category, then the same shall be classified in the category falling first in the order prescribed in the above format. Shareholding under any of the categories shall be unique and will not be duplicated under multiple categories.
- (5) Sub-categorization of shares under column no. (XV) will be based on shareholding (no. of shares) under the following sub-categories:
- (i) Shareholders who are represented by a nominee Director on the board of the listed entity or have the right to nominate a representative (i.e. Director) on the board of the listed entity.
- (ii) Shareholders who have entered into shareholder agreement with the listed entity.
- (iii) Shareholders acting as persons in concert with promoters.

\* Although the total number of equity shares to be given to the public shareholders is known to the Company i.e. 1,47,83,750, number of equity shares to be allotted to the sub-categories falling under public is not known as on date of this application i.e. before the merger, as the number of public shareholders is huge. Therefore, the total number of shares is mentioned at the bottom and '0' is mentioned against the sub-categories.



#### Table IV - STATEMENT SHOWING SHAREHOLDING PATTERN OF THE NON PROMOTER - NON PUBLIC SHAREHOLDER

	Category & Name of the shareholders (I)	PA N (II)	No. of Share holder s (III)	No. of fully paid up equit y Share held (IV)	Partly paid- up equit y Share held (V)	No.s of shares underlyin g Depositor y Receipts (VI)	Total no. shares held (VII)= (IV)+(V)+(VI	Shareholdin g % calculated as per SCRR,1957) As a % of (A+B+C2) (VIII)					No. of Shares Underlyin g Outstating convertibl e securities (including Warrants)	Total Shareholdin g, as a % assuming full conversion of convertible securities(	Loc	mber of cked in hares (XII)	Sha pledg othe encun	ber of ares ged or rwise nbered III)	Number of equity shares held in dematerialize d form (XIV)
				,					No	of Voting Rights	g	Total as a % of (A+B+C	(X)	as a % ` of diluted share capital)					
												,		(XI)=(VII)+(X) As a % of (A+B+C2)	No (a)	As a % of total	No. (Not applicable	As a % of total shares	
									Class Equit y x	Class Other s y	Tota I				(-)	share s held (b)	(a)	held (Not applicable ) (b)	
1	Custodian/DR Ho	older																	
I	0		0	0	0	0	0	0.0000	0	0	0	0.0000	0	0.0000	0	0.000	NA	NA	0
	Total Non Promoter- Non Public Shareholding (C)=(C)(1)+(C)( 2) ote		0	0	0	0	0	0.0000	0	0	0	0.0000	0	0.0000	0	0.000	NA	NA	0

(1) PAN would not be displayed on website of Stock Exchange(s).

(2) The above format needs to disclose bame of all holders holding more than 1% of total number of shares.

(3) W.r.t. the information pertaining to Depository Receipts, the same may be disclosed in the respective columns to the extent information available.

Registered Office: 502, Wing-A, Shree Nand Dham, Sector 11, CBD Belapur, Navi Mumbai 400614 Maharashtra, India Corporate Office: 6th Floor, Wing-A, Shree Nand Dham, Sector 11, CBD Belapur, Navi Mumbai 400614 Maharashtra,

( +91 22 6266 1111 ) Info@markolines.com www.markolines.com

CIN: L99999MH2002PLC156371 (Formerly Markolines Traffic Controls Ltd.)





#### Table V - STATEMENT SHOWING DETAILS OF SIGNIFICANT BENEFICIAL OWNERS

Sr. No	Details of	the significant owner (I)	t beneficial	Details o	of the registere (II)	ed owner					orting	Date of creation / acquisition of significant
	Name	PAN/Passport No. in case of a foreign national	Nationality	Name	PAN/Passport No. in case of a foreign national	Nationality	Shares %	Voting rights %	Rights on distributable dividend or any other distribution	Exercise of control	Exercise of significant influence	beneficial interest* (IV)

#### Annexure - B

Table VI -	Statement Showing Foreign Ownership	o Limit
	Board approved limits (%)	Limits utilized (%)
As on shareholding date	100	0
As on the end of previous 1st quarter	100	0
As on the end of previous 2nd quarter	100	0
As on the end of previous 3rd quarter	100	0
As on the end of previous 4th quarter	100	0

#### Notes:-

1) "Approved Limits (%)" means the limit approved by Board of Directors / shareholders of the Listed entity. In case the listed entity has no Board approved limit, provide details of sectoral / statutory cap prescribed by Government / Regulatory Authorities





2) Details of Foreign ownership includes foreign ownership / investments as specified in Rule 2(s) of the Foreign Exchange Management (Non-debt Instruments) Rules, 2019, made under the Foreign Exchange Management Act, 1999.

For Markolines Pavement Technologies Limited

Sanjay Patil Managing Director

DIN: 00209052

### MARKOLINES INFRA LIMITED- Pre Shareholding Pattern without PAN

Ca te go ry (1)	Category of shareholder (II)	No.s of Share holders (III)	No. of fully paid up equity Share held (IV)	No.s of Partly paid- up equity Share held (V)	No. of shares underl ying Deposi tory Receip ts (VI)	Total nos. shares held (VII)= (IV)+(V) +(VI)	Shareho Iding as a % of total no. of shares (calculat ed as per SCRR,1 957)	hel	d in ea	Votting Righ ach class of urities (IX)	Total as a % of	No. of Shares Underly ing Outstati ng convert ible securiti es (includi	Sharehol ding, as a % assuming full conversio n of convertib le securities	Lock sha	ber of eed in ares (II)	Sha pledg othe encun	ber of ares jed or rwise abered	Number of equity shares held in demateri alized form (XIV)
							(VIII) As a % of (A+B+C 2)	Class Equity X	Clas s Oth ers y	Total	(A+B+ C)	ng Warrant s) (X)	( as a % of diluted share capital) (XI)=(VII)+ (X) As a % of (A+B+C2)	No. (a)	As a % of total shares held (b)	No. (a)	As a % of total shares held (b)	
(A)	Promoter & Promoter Group	15	93,54,53	0.00	0.00	93,54,53	65.88	93,54,530		93,54,530	65.88	0.00	0.00	0	0.00	0.00	0.00	93,54,530
(B)	Public	151	48,45,50	0.00	0.00	48,45,50 0	34.12	48,45,500		48,45,500	34.12	0.00	0.00	0	0.00	0.00	0.00	48,45,500
(C)	Non Promoter-Non Public	0.00	0.00	0.00	0.00	0.00	0.00	0.00	0.0	0.00	0.00	0.00	0.00	0	0.00	0.00	0.00	0
(C 1)	Shares underlying DRs	0.00	0.00	0.00	0.00	0.00	0.00	0.00	0.0	0.00	0.00	0.00	0.00	0	0.00	0.00	0.00	0
(C 2)	Shares held by Employee Trusts	0.00	0.00	0.00	0.00	0.00	0.00	0.00	0.0	0.00	0.00	0.00	0.00	0	0.00	0.00	0.00	0
	Total	166	1,42,00, 030	-	-	1,42,00, 030	100	1,42,00,0 30		1,42,00,0 30	100	-	100	-	-	-	-	1,42,00,0 30





	Category & Name of the sharehold ers (I)	Entit y Type	PA N (II)	No of Share holde rs (III)	No of fully paid up equity Share s held (IV)	Partl y paid- up equit y Shar e held	No. of shares underlyi ng Deposito ry Receipts (VI)	Total nos. shares held (VII)= (IV)+(V)+( VI)	Shareholdi ng % calculated as per SCRR,1957 As a % of (A+B+C2) (VIII)	he	eld in ea	Voting Ri ech class urities IX)		No. of Shares Underlyi ng Outstatin g convertib le securitie	Shareholdi ng, as a % assuming full conversion of convertible securities(	Loc	imber of cked in hares (XII)	Sh pled othe ence	ber of ares ged or erwise umber ed ((III)	Number of equity shares held in dematerializ ed form (XIV)
					()	(V)			(****)		Rights		as a % of (A+B+ C)	s (includin g Warrants	as a % of diluted share capital) (XI)=(VII)+(	No (a)	As a % of total shares	No. (a)	As a % of total shares	
										Class Equity	Class Other s	Total		íχ	X) As a % of (A+B+C2)		held (b)		held (b)	
1	Indian						1.0													
(a	Individuals/I	lindu u	ndivid	ed Family	у															
	SANJAY B PATIL			1	27868 62	0	0	2786862	19.63	27868 62	0	27868 62	19.63	0	19.63	0	0.000	0	0.000	278686
	KARAN ATUL BORA			1	11585 06	0	0	1158506	8.16	11585 06	0	11585 06	8.16	0	8.16	0	0.000	0	0.000	115850
	Total			2	39453 68	0	0	3945368	27.78	39453 68	0	39453 68	27.78	0	27.78	0	0.000	0	0.000	394536
(b )	Central Gov	ernmen	t/State	Govern	ment(s)															
				0	0	0	0	0	0.0000	0	0	0	0.000	0	0.0000	0	0.000	0	0.000	
	Total			0	0	0	0	0	0.0000	0	0	0	0.000	0	0.0000	0	0.000	0	0.000	





		0	0	0	0	0	0.0000	0	0	0	0.0000	0	0.0000	0	0.0000	0	0.0000	0
Total		0	0	0	0	0	0.0000	0	0	0	0.0000	0	0.0000	0	0.0000	0	0.0000	0
) Any Other(DIRE	CTORS REL	ATIVES	)															
JAYA VIJAY OSWAL		1	1080010	0	0	1080010	7.61	1080010	0	1080010	7.61	0	7.61	0	0.0000	0	0.0000	1080010
KIRTI RATANCHAND OSWAL		1	1054334	0	0	1054334	7.42	1054334	0	1054334	7.42	0	7.42	0	0.0000	0	0.0000	1054334
KIRTINANDINI SANJAY PATIL		1	1167500	0	0	1167500	8.22	1167500	0	1167500	8.22	0	8.22	0	0.0000	0	0.0000	1167500
KUNAL ATUL BORA		1	625000	0	0	625000	4.40	625000	0	625000	4.40	0	4.40	0	0.0000	0	0.0000	625000
SAPHALA VIJAY OSWAL		1	458000	0	0	458000	3.23	458000	0	458000	3.23	0	3.23	0	0.0000	0	0.0000	458000
SANSKRUTI PAWAR		1	892330	0	0	892330	6.28	892330	0	892330	6.28	0	6.28	0	0.0000	0	0.0000	892330
Pallavi Dhananjay Pawar		1	7500	0	0	7500	0.05	7500	0	7500	0.05	0	0.05	0	0.0000	0	0.0000	7500
RAJESH RATANCHAND OSWAL		1	77500	0	0	77500	0.55	77500	0	77500	0.55	0	0.55	0	0.0000	0	0.0000	77500
VIJAY RATANCHAND OSWAL		1	46172	0	0	46172	0.33	46172	0	46172	0.33	0	0.33	0	0.0000	0	0.0000	46172
AVINASH BHANUDAS PATIL		1	170	0	0	170	0.00	170	0	170	0.00	0	0.00	0	0.0000	0	0.0000	170
GEETA KAPOOR		1	170	0	0	170	0.00	170	0	170	0.00	0	0.00	0	0.0000	0	0.0000	170





	of Promoters																	
	otal Shareholding	15	9354530	0	0	9354530	65.88	9354530	0	9354530	65.88	0	66	0	0.0000	0	0.0000	9354530
S	Sub-Total (A)(2	0	0	0	0	0	0.0000	0	0	0	0.0000	0	0.0000	0	0.0000	0	0.0000	C
To	otal	0	0	0	0	0	0.0000	0	0	0	0.0000	0	0.0000	0	0.0000	0	0.0000	C
		0	0	0	0	0	0.0000	0	0	0	0.0000	0	0.0000	0	0.0000	0	0.0000	C
(c) In	nstitutions	200	20 20	- 100				10			9	7		50 9				
To	otal	0	0	0	0	0	0.0000	0	0	0	0.0000	0	0.0000	0	0.0000	0	0.0000	(
		0	0	0	0	0	0.0000	0	0	0	0.0000	0	0.0000	0	0.0000	0	0.0000	(
(a) In	ndividuals(Non-Resid	ent Individua	ls/Foreign I	ndividu	ıals)			00										
2 F	oreign																	
S	Sub-Total (A)(1	15	9354530	0	0	9354530	65.88	9354530	0	9354530	65.88	0	65.88	0	0.0000	0	0.0000	9354530
To	otal	13	5409162	0	0	5409162	38.09	5409162	0	5409162	38.09	0	38.09	0	0.0000	0	0.0000	5409162
V	/ISHWAJIT /ASANTRAO GAIKWAD	1	221	0	0	221	0.00	221	0	221	0.00	0	0.00	0	0.0000	0	0.0000	221
V. G	SANGRAM /ASANT GAIKWAD	]	255	0	0	255	0.00	255	0	255	0.00	0	0.00	0		0		255

which are frozen etc.

#### Note:

(1) PAN would not be displayed on website of Stock Exchange(s).
(2) The term "Encumbrance" has the same meaning as assigned under regulation 28(3) of SEBI (Substantial Acquisition of Shares and Takeovers) Regulations, 2011.

 900 E		3.5	50		0.00	100							0.8	
	l							1			1 1	- 1	- 1	
	_	_										_		
										1				




						Table I	II - STATEM	ENT SHOWIN	IG SHAI	REHOL	LDING F	PATTER	N OF THE	PUBLIC SHAF	REH	OLDER						
	Category & Name of the sharehold ers (I)	PA N (II)	No.s of Share holde rs (III)	No. of fully paid up equit y Shar	Partl y paid -up equi ty Shar	No.s of shares underlyi ng Deposit ory Receipt s	Total nos. shares held (VII)= (IV)+(V)+( VI)	Sharehold ing % calculated as per SCRR,195 7) As a % of		d in ea secu	Voting F ch class urities (X)	-	No. of Shares Underlyi ng Outstati ng converti ble	Total Shareholdi ng, as a % assuming full conversio n	Lo	imber of ocked in hares (XII)	Numb Shar pledge other encum d (XII	res ed or vise bere	Number of equity shares held in demateriali zed form	Share	Sub- gorizati shares (XV) eholdin hares) u	g (No.
				e held (IV)	held (V)	(VI)		(A+B+C2) (VIII)		of Voti Rights	ng	Total as a % of Total	securitie s (includi ng	of convertibl e securities(		20			(XIV)	Sub- catego ry (i)	Sub- catego ry (ii)	Sub- catego ry (iii)
									Class Equity X	Clas s Othe rs y	Total	Votin g Right s	Warrant s) (X)	as a percentag e of diluted share capital) (XI)=(VII)+( X) As a % of (A+B+C2)	N o. (a)	As a % of total shares held (b)	No. (Not applicab le) (a)	As a % of total shar es held (b)				
1	Institution	s (Do	mestic)											(A · B · C2)								
(a	Mutual Fund	ds	0	0	0	0	0	0.0000	0	0	0	0.00	0	0.0000	0	0.00	NA	NA	0			
(b	Venture Cap Funds	pital	0	0	0	0	0	0.0000	0	0	0	0.00	0	0.0000	0	0.00	NA	NA	0			
(c )	Alternate Investment Funds		1	1000 00	0	0	100000	0.70	1000 00	0	1000 00	0.70	0	0.70	0	0.00	NA	NA	100000			
(d )	Banks		0	0	0	0	0	0.0000	0	0	0	0.00	0	0.0000	0	0.00	NA	NA	0			
(e )	Insurance Companies		0	0	0	0	0	0.0000	0	0	0	0.00	0	0.0000	0	0.00 00	NA	NA	0			





		- 1	- 1							_									1 1
(f)	Provident / Pension Funds	0	0	0	0	0	0.0000	0	-		0.0000	0	0.0000	0	0.0000	100 FP 20	NA	0	
(g)	Asset Reconstruction Companies	0	0	0	0	0	0.0000	0	0	0	0.0000	0	0.0000	100	0.0000	NA	NA	0	
(h)	Sovereign Wealth Funds	0	0	0	0	0	0.0000	0	0	0	0.0000	0	0.0000	0	0.0000	NA	NA	0	
(i)	NBFCs registered with RBI	0	0	0	0	0	0.0000	0	0	0	0.0000	0	0.0000	0	0.0000	NA	NA	0	
(j)	Other Financial Institutions	0	0	0	0	0	0.0000	0	0	0	0.0000	0	0.0000	0	0.0000	NA	NA	0	
	SUB TOTAL (B)(1)	1	100000	0	0	100000	0.70	100000	0	100000	0.70	0	0.70	0	0.0000	NA	NA	100000	
2	Institutions (Foreign)												92						Appen 1999
(a)	Foreign Direct Investment	0	0	0	0	0	0.0000	0	0	0	0.0000	0	0.0000	0	0.0000	NA	NA	0	
(b)	Foreign Venture Capital Investors	0	0	0	0	0	0.0000	0	0	0	0.0000	0	0.0000	0	0.0000	NA	NA	0	
(c)	Foreign Sovereign Wealth Funds	0	0	0	0	0	0.0000	0	0	0	0.0000	0	0.0000	0	0.0000	NA	NA	0	
(d)	Foreign Portfolio Investors Category I	0	0	0	0	0	0.0000	0	0	0	0.0000	0	0.0000	0	0.0000	NA	NA	0	
(e)	Foreign Portfolio Investors Category II	0	0	0	0	0	0.0000	0	0	0	0.0000	0	0.0000	0	0.0000	NA	NA	0	
(f)	OVERSEAS DEPOSITORIES (Holding DRs) (Balancing Figure)	0	0	0	0	0	0.0000	0	0	0	0.0000	0	0.0000	0	0.0000	NA	NA	0	
	SUB TOTAL (B)(2)	0	0	0	0	0	0.00	0	0	0	0.00	0	0.00	0	0.0000	NA	NA	0	
3	Central Government / State Govern	nment	t							7		1						1	
(a)	Central Government / President of India	0	0	0	0	0	0.0000	0	0	0	0.0000	0	0.0000	0	0.0000	NA	NA	0	
(b)	State Government / Governor	0	0	0	0	0	0.0000	0	0	0	0.0000	0	0.0000	0	0.0000	NA	NA	0	
(c)	Central/State Govt. shareholding by Cos or Bodies Corp	0	0	0	0	0	0.0000	0	0	0	0.0000	0	0.0000	0	0.0000	NA	NA	0	
	SUB TOTAL (B)(3)	0	0	0	0	0	0.0000	0	0	0	0.0000	0	0.0000	0	0.0000	NA	NA	0	
4	Non-institutions																		
(a)	Associate Companies / Subsidiaries	0	0	0	0	0	0.0000	0	0	0	0.0000	0	0.0000	0	0.0000	NA	NA	0	
(b)	Directors And their relatives (Non- Promoter)	0	0	0	0	0	0.0000	0	0	0	0.0000	0	0.0000	0	0.0000	NA	NA	0	
(c)	Key Managerial Personnel	0	0	0	0	0	0.0000	0	0	0	0.0000	0	0.0000	0	0.0000	NA	NA	0	
(d)	Relatives of Promoters (Non- Promoter)	0	0	0	0	0	0.0000	0	0	0	0.0000	0	0.0000	0	0.0000	NA	NA	0	



(e)	Trusts (Non-Promoter)	0	0	0	0	0	0.0000	0	0	0	0.0000	0	0.0000	0	0.0000	NA	NA	0	
(f)	Investor Education and Protection Fund(IEPF)	0	0	0	0	0	0.0000	0	0	0	0.0000	0	0.0000	0	0.0000	NA	NA	0	
(g)	Individuals - i. Individual shareholders holding nominal share capital up to Rs. 2 lakhs.	94	777946	0	0	777946	5.48	777946	0	777946	5.48	0	5.48	0	0.00	NA	NA	777946	
(h)	INDIVIDUAL - ii. Individual shareholders holding nominal share capital in excess of Rs. 2 lakhs.	39	3564454	0	0	3564454	25.10	3564454	0	3564454	25.10	0	25.10	0	0.0000	NA	NA	3564454	
	SAMRAT AVINASH PATIL	1	510000	0	0	510000	3.59	510000	0	510000	3.59	0	3.59	0	0.0000	0	0	510000	
	DHANANJAY SHAMRAO PAWAR	1	500000			500000	3.52	500000		500000	3.52		3.52					500000	
	OM PRAKASH CHOUDHARY	1	462500			462500	3.26	462500		462500	3.26		3.26					462500	
	VIKRAMADITYA SINGH PAWAR	1	340000			340000	2.39	340000		340000	2.39		2.39					340000	
	HARSH KIRTI OSWAL	1	210500			210500	1.48	210500		210500	1.48		1.48					210500	
	Tejas Kadam	1	144000	0	0	144000	1.01	144000	0	144000	1.01	0	1.01	0	0.0000	0	0	144000	
(i)	NON RESIDENT INDIANS (NRIs)	1	15400	0	0	15400	0.11	15400	0	15400	0.11	0	0.11	0	0.0000	NA	NA	15400	
(j)	FOREIGN NATIONALS	0	0	0	0	0	0.0000	0	0	0	0.0000	0	0.0000	0	0.0000	NA	NA	0	
(k)	Foreign Companies	0	0	0	0	0	0.0000	0	0	0	0.0000	0	0.0000	0	0.0000	NA	NA	0	
(1)	BODIES CORPORATE	7	254100	0	0	254100	1.79	254100	0	254100	1.79	0	1.79	0	0.0000	NA	NA	254100	
(m)	Any Other(CLEARING MEMBER)	0	0	0	0	0	0	0	0	0	0	0	0	0	0	NA	NA	0	
(m)	Any Other(HINDU UNDIVIDED FAMILY)	9	133600	0	0	133600	0.94	133600	0	133600	0.94	0	0.94	0	0.0000	NA	NA	133600	
	SUB TOTAL (B)(4)	150	4745500	0	0	4745500	33.42	4745500	0	4745500	41.68	0	41.68	0	0.0000	NA	NA	4745500	
	Total Public Shareholding (B) = (B)(1)+(B)(2)+(B)(3)	151	4845500	0	0	4845500	34.12	4845500	0	4845500	41.86	0	41.86	0	0.0000	0	NA	4845500	



Details of the shareholders acting as persons in Concert including their Shareholding (No. and %): 0

Details of Shares which remain unclaimed may be given here along with details such as number of shareholders, outstanding shares held in demat/unclaimed suspense account, voting rights which are frozen etc.

#### Note:

- (1) PAN would not be displayed on website of Stock Exchange(s).
- (2) The above format needs to be disclosed along with the names of the shareholders holding 1% or more than 1% of shares of the listed entity. Column no. (XIII) is not applicable in the above format.
- (3) W.r.t. the information pertaining to Depository Receipts, the same may be disclosed in the respective columns to the extent information available and the balance to be disclosed as held by custodian.
- (4) Categorization and disclosure of each shareholder category should be carried out in the order prescribed in the above format. If a shareholder is falling under more than one category, then the same shall be classified in the category falling first in the order prescribed in the above format. Shareholding under any of the categories shall be unique and will not be duplicated under multiple categories.
- (5) Sub-categorization of shares under column no. (XV) will be based on shareholding (no. of shares) under the following sub-categories:
- (i) Shareholders who are represented by a nominee Director on the board of the listed entity or have the right to nominate a representative (i.e. Director) on the board of the listed entity.
- (ii) Shareholders who have entered into shareholder agreement with the listed entity.

(iii) Shareholders acting as persons in concert with promoters.

ia.											



### MARKOLINES INFRA LIMITED- Post Shareholding Pattern without PAN

					Table I -	SUMMAR	Y STATEME	NT HOLDIN	IG OF	SPECIFIED	SECU	RITIES						
Ca te go ry (1)	Category of shareholder (II)	No.s of Share holder s (III)	No. of fully paid up equity Share held (IV)	No.s of Partly paid- up equity Share held (V)	No. of shares underly ing Deposi tory Receipt s (VI)	Total nos. shares held (VII)= (IV)+(V) +(VI)	Sharehol ding as a % of total no. of shares (calculat ed as per SCRR,19 57) (VIII)	hel	d in ea secu	fotting Righ ch class of prities X)	Total as a % of	No. of Shares Underlyi ng Outstati ng converti ble securiti es (includi	Sharehol ding, as a % assumin g full conversi on of convertib le	Lock sha	ber of ged in ares (II)	Sha pledo othe encur	ber of ares ged or rwise nbered ((III)	Number of equity shares held in demateria lized form (XIV)
				(Vili)     As a % of (A+B+C2)     (Including securities securiti	No. (a)	As a % of total shares held (b)												
(A)	Promoter & Promoter Group	0	-	0.00	0.00	-	0.00	2		_	0.00	0.00	0.00	0	0.00	0.00	0.00	_
(B)	Public	0	_	0.00	0.00	_	0.00	_		_	0.00	0.00	0.00	0	0.00	0.00	0.00	-
(C)	Non Promoter-Non Public	0.00	0.00	0.00	0.00	0.00	0.00	0.00	0.0	0.00	0.00	0.00	0.00	0	0.00	0.00	0.00	0
(C 1)	Shares underlying DRs	0.00	0.00	0.00	0.00	0.00	0.00	0.00	0.0	0.00	0.00	0.00	0.00	0	0.00	0.00	0.00	0
(C 2)	Shares held by Employee Trusts	0.00	0.00	0.00	0.00	0.00	0.00	0.00	0.0	0.00	0.00	0.00	0.00	0	0.00	0.00	0.00	0
	Total	-	-	-			-	-		•	_	_	-	-	_	_	_	-





					Table I	I - STAT	EMENT SHO	WING SHAR	EHOLDING PA	TTERN	OF TH	IE PR	OMOTER	AND PROM	OTER GROUP					
	Category & Name of the shareholde rs (I)	Entit y Type	PA N (II)	No of Share holder s (III)	No of fully paid up equity Share s held (IV)	Partl y paid- up equit y Shar e held	No. of shares underlyin g Deposito ry Receipts (VI)	Total nos. shares held (VII)= (IV)+(V)+( VI)	Shareholdi ng % calculated as per SCRR,1957 As a % of (A+B+C2) (VIII)	he	ld in ea secu	ch cla irities IX)	Total	No. of Shares Underlyin g Outstatin g convertib le securities	Shareholdin g, as a % assuming full conversion of convertible securities(	Loc	umber of cked in hares (XII)	Sh pled othe encu	nber of lares ged or erwise imbere d XIII)	Number of equity shares held in dematerializ ed form (XIV)
						(V)					rigino		as a % of (A+B+ C)	(includin g Warrants) (X)	as a % of diluted share capital) (XI)=(VII)+(X	No (a)	As a % of total shares	No. (a)	As a % of total shares	
										Class Equit y	Class Other s	Tota I			As a % of (A+B+C2)		held (b)		held (b)	
1	Indian																			
(a	Individuals/H	lindu ur	ndivide	d Family																
	SANJAY B PATIL			1	0	0	0	0	0.00	0	0	0	0.00	0	0.00	0	0.000	0	0.000	0
	KARAN ATUL BORA			1	0	0	0	0	0.00	0	0	0	0.00	0	0.00	0	0.000	0	0.000	0
	Total			2	0	0	0	0	0.00	0	0	0	0.00	0	0.00	0	0.000	0	0.000	0
(b	Central Gove	rnment	/State	Governm	ent(s)															
				0	0	0	0	0	0.0000	0	0	0	0.0000	0	0.0000	0	0.000	0	0.000	0
	Total			0	0	0	0	0	0.0000	0	0	0	0.0000	0	0.0000	0	0.000	0	0.000	0





	0	0	0	0	0	0.0000	0	0	0	0.0000	0	0.0000	0	0.0000	0	0.0000	(
Total	0	0	0	0	0	0.0000	0	0	0	0.0000	0	0.0000	0	0.0000	0	0.0000	(
) Any Other(DIRECTORS F	RELATIVES)																
JAYA VIJAY OSWAL	1	0	0	0	0	0.0000	0	0	0	0.00	0	0.00	0	0.0000	0	0.0000	1
KIRTI RATANCHAND OSWAL	1	0	0	0	0	0.0000	0	0	0	0.00	0	0.00	0	0.0000	0	0.0000	
KIRTINANDINI SANJAY PATIL	1	0	0	0	0	0.0000	0	0	0	0.00	0	0.00	0	0.0000	0	0.0000	
KUNAL ATUL BORA	1	0	0	0	0	0.0000	0	0	0	0.00	0	0.00	0	0.0000	0	0.0000	(
SAPHALA VIJAY OSWAL	1	0	0	0	0	0.0000	0	0	0	0.00	0	0.00	0	0.0000	0	0.0000	2.0
SANSKRUTI PAWAR	1	0	0	0	0	0.0000	0	0	0	0.00	0	0.00	0	0.0000	0	0.0000	9
Pallavi Dhananjay Pawar	1	0	0	0	0	0.0000	0	0	0	0.00	0	0.00	0	0.0000	0	0.0000	
RAJESH RATANCHAND OSWAL	1	0	0	0	0	0.0000	0	0	0	0.00	0	0.00	0	0.0000	0	0.0000	
VIJAY RATANCHAND OSWAL	1	0	0	0	0	0.0000	0	0	0	0.00	0	0.00	0	0.0000	0	0.0000	8.0
AVINASH BHANUDAS PATIL	1	0	0	0	0	0.0000	0	0	0	0.00	0	0.00	0	0.0000	0	0.0000	
GEETA KAPOOR	1	0	0	0	0	0.0000	0	0	0	0.00	0	0.00	0	0.0000	0	0.0000	





	of Promoters																	
1.0	Total Shareholding	15	0	0	0	0	0.00	0	0	0	0.00	0	0	0	0.0000	0	0.0000	(
5	Sub-Total (A)(2	0	0	0	0	0	0.0000	0	0	0	0.0000	0	0.0000	0	0.0000	0	0.0000	(
1	Total	0	0	0	0	0	0.0000	0	0	0	0.0000	0	0.0000	0	0.0000	0	0.0000	(
		0	0	0	0	0	0.0000	0	0	0	0.0000	0	0.0000	0	0.0000	0	0.0000	(
(c) I	nstitutions					,											•	
1	Total	0	0	0	0	0	0.0000	0	0	0	0.0000	0	0.0000	0	0.0000	0	0.0000	()
		0	0	0	0	0	0.0000	0	0	0	0.0000	0	0.0000	0	0.0000	0	0.0000	(1)
(a) I	ndividuals(Non-Reside	nt Individuals/I	Foreign l	Individu	ıals)					10.		9						
2 F	Foreign																	
5	Sub-Total (A)(1	15	0	0	0	0	0.00	0	0	0	0.00	0	0.00	0	0.0000	0	0.0000	
1	Total	13	0	0	0	0	0.00	0	0	0	0.00	0	0.00	0	0.0000	0	0.0000	
١	VISHWAJIT VASANTRAO GAIKWAD	1	0	0	0	0	0.0000	0	0	0	0.00	0	0.00	0	0.0000	0	0.0000	(
١ ١	SANGRAM VASANT GAIKWAD	1	0	0	0	0	0.0000	0	0	0	0.00	0	0.00	0		0	0.0000	

which are frozen etc.

#### Note:

(1) PAN would not be displayed on website of Stock Exchange(s).
(2) The term "Encumbrance" has the same meaning as assigned under regulation 28(3) of SEBI (Substantial Acquisition of Shares and Takeovers) Regulations, 2011.

 201 905	- 319		60	W. House			p	ei-		 	30
						_				_	





						Table III	- STATEME	NT SHOWING	SHA	REHO	LDIN	G PATT	ERN OF TH	E PUBLIC SH	4REI	HOLDE	R					
	Category & Name of the sharehold ers (I)	PA N (II)	No.s of Share holde rs (III)	No. of fully paid up equi ty Shar	Partl y paid -up equi ty Shar e	No.s of shares underlyi ng Deposit ory Receipts (VI)	Total nos. shares held (VII)= (IV)+(V)+( VI)	Shareholdi ng % calculated as per SCRR,195 7) As a % of		d in ea	ihts ch cla	ass of	No. of Shares Underlyi ng Outstati ng converti ble	Total Shareholdi ng, as a % assuming full conversion of	Lo in :	imber of ocked shares (XII)	Number Shar pledge otherv encum d (XII	es ed or vise bere	Number of equity shares held in demateriali zed form (XIV)	Share	eategori of share (XV) eholdin nares) u	g (No.
				e held (IV)	held (V)			(A+B+C2) (VIII)	No of Voting Rights			Total as a % of Total Votin	securitie s (includin g	convertible securities( as a percentage			No.	As a		Sub- catego ry (i)	Sub- catego ry (ii)	Sub- catego ry (iii)
									Clas s Equi ty x	Clas s Othe rs y	Tot al	g Right s	Warrant s) (X)	of diluted share capital) (XI)=(VII)+( X) As a % of (A+B+C2)	o. (a)	of total shares held (b)	(Not applicab le) (a)	% of total shar es held (b)				
1	Institutions	(Dor	nestic)											(A1D102)				L				
(a )	Mutual Fund	ls	0	0	0	0	0	0.0000	0	0	0	0.00	0	0.0000	0	0.00	NA	NA	0			
(b	Venture Cap Funds	ital	0	0	0	0	0	0.0000	0	0	0	0.00	0	0.0000	0	0.00	NA	NA	0			
(c )	Alternate Investment Funds		1	0	0	0	0	0.00	0	0	0	0.00	0	0.00	0	0.00	NA	NA	0			
(d )	Banks		0	0	0	0	0	0.0000	0	0	0	0.00	0	0.0000	0	0.00	NA	NA	0			
(e )	Insurance Companies		0	0	0	0	0	0.0000	0	0	0	0.00	0	0.0000	0	0.00	NA	NA	0			
(f)	Provident / Pension Fur	nds	0	0	0	0	0	0.0000	0	0	0	0.00	0	0.0000	0	0.00	NA	NA	0			





(g)	Asset Reconstruction Companies	0	0	0	0	0	0.0000	0	0	0	0.0000	0	0.0000	0	0.0000	NA	NA	0		
(h)	Sovereign Wealth Funds	0	0	0	0	0	0.0000	0	0	0	0.0000	0	0.0000	0	0.0000	NA	NA	0		
(i)	NBFCs registered with RBI	0	0	0	0	0	0.0000	0	0	0	0.0000	0	0.0000	0	0.0000	NA	NA	0		
(j)	Other Financial Institutions	0	0	0	0	0	0.0000	0	0	0	0.0000	0	0.0000	0	0.0000	NA	NA	0		
	SUB TOTAL (B)(1)	1	0	0	0	0	0.00	0	0	0	0.00	0	0.00	0	0.0000	NA	NA	0		
2	Institutions (Foreign)																			
(a)	Foreign Direct Investment	0	0	0	0	0	0.0000	0	0	0	0.0000	0	0.0000	0	0.0000	NA	NA	0		
(b)	Foreign Venture Capital Investors	0	0	0	0	0	0.0000	0	0	0	0.0000	0	0.0000	0	0.0000	NA	NA	0		
(c)	Foreign Sovereign Wealth Funds	0	0	0	0	0	0.0000	0	0	0	0.0000	0	0.0000	0	0.0000	NA	NA	0		
(d)	Foreign Portfolio Investors Category	0	0	0	0	0	0.0000	0	0	0	0.0000	0	0.0000	0	0.0000	NA	NA	0		
(e)	Foreign Portfolio Investors Category II	0	0	0	0	0	0.0000	0	0	0	0.0000	0	0.0000	0	0.0000	NA	NA	0		
(f)	OVERSEAS DEPOSITORIES (Holding DRs) (Balancing Figure)	0	0	0	0	0	0.0000	0	0	0	0.0000	0	0.0000	0	0.0000	NA	NA	0		
	SUB TOTAL (B)(2)	0	0	0	0	0	0.00	0	0	0	0.00	0	0.00	0	0.0000	NA	NA	0		
3	Central Government / State Govern	ment			***															
(a)	Central Government / President of India	0	0	0	0	0	0.0000	0	0	0	0.0000	0	0.0000	0	0.0000	NA	NA	0		
(b)	State Government / Governor	0	0	0	0	0	0.0000	0	0	0	0.0000	0	0.0000	0	0.0000	NA	NA	0		
(c)	Central/State Govt. shareholding by Cos or Bodies Corp	0	0	0	0	0	0.0000	0	0	0	0.0000	0	0.0000	0	0.0000	NA	NA	0		
	SUB TOTAL (B)(3)	0	0	0	0	0	0.0000	0	0	0	0.0000	0	0.0000	0	0.0000	NA	NA	0	$\neg$	
4	Non-institutions						.10													
(a)	Associate Companies / Subsidiaries	0	0	0	0	0	0.0000	0	0	0	0.0000	0	0.0000	0	0.0000	NA	NA	0		
(b)	Directors And their relatives (Non- Promoter)	0	0	0	0	0	0.0000	0	0	0	0.0000	0	0.0000	0	0.0000	NA	NA	0		
(c)	Key Managerial Personnel	0	0	0	0	0	0.0000	0	0	0	0.0000	0	0.0000	0	0.0000	NA	NA	0		





(d)	Relatives of Promoters (Non- Promoter)	0	0	0	0	0	0.0000	0	0	0	0.0000	0	0.0000	0	0.0000	NA	NA	0		
(e)	Trusts (Non-Promoter)	0	0	0	0	0	0.0000	0	0	0	0.0000	0	0.0000	0	0.0000	NA	NA	0		
(f)	Investor Education and Protection Fund(IEPF)	0	0	0	0	0	0.0000	0	0	0	0.0000	0	0.0000	0	0.0000	NA	NA	0		
(g)	Individuals - i. Individual shareholders holding nominal share capital up to Rs. 2 lakhs.	94	0	0	0	0	0.00	0	0	0	0.00	0	0.00	0	0.00	NA	NA	0		
(h)	INDIVIDUAL - ii. Individual shareholders holding nominal share capital in excess of Rs. 2 lakhs.	39	0	0	0	0	0.00	0	0	0	0.00	0	0.00	0	0.0000	NA	NA	0		
	SAMRAT AVINASH PATIL	1	0	0	0	0	0	0	0	0	0.00	0	0.00	0	0.0000	0	0	0		
	DHANANJAY SHAMRAO PAWAR	1	0			0	0	0		0	0.00		0.00					0		
	OM PRAKASH CHOUDHARY	1	0			0	0	0		0	0.00		0.00					0		
	VIKRAMADITYA SINGH PAWAR	1	0			0	0	0		0	0.00		0.00					0		
	HARSH KIRTI OSWAL	1	0			0	0	0		0	0.00		0.00					0		
	Tejas Kadam	1	0	0	0	0	0	0	0	0	0.00	0	0.00	0	0.0000	0	0	0		
(i)	NON RESIDENT INDIANS (NRIs)	1	0	0	0	0	0	0	0	0	0.00	0	0.00	0	0.0000	NA	NA	0		
(j)	FOREIGN NATIONALS	0	0	0	0	0	0	0	0	0	0.0000	0	0	0	0.0000	NA	NA	0		
(k)	Foreign Companies	0	0	0	0	0	0	0	0	0	0.0000	0	0	0	0.0000	NA	NA	0		



(I)	BODIES CORPORATE	7	0	0	0	0	0	0	0	0	0	0	0	0	0.0000	NA	NA	0		
(m)	Any Other(CLEARING MEMBER)	0	0	0	0	0	0	0	0	0	0	0	0	0	0	NA	NA	0		
(m)	Any Other(HINDU UNDIVIDED FAMILY)	9	0	0	0	0	0	0	0	0	0.00	0	0.00	0	0.0000	NA	NA	0		
	SUB TOTAL (B)(4)	150	0	0	0	0	0	0	0	0	0	0	0	0	0.0000	NA	NA	0		
	Total Public Shareholding (B) = (B)(1)+(B)(2)+(B)(3)	151	0	0	0	0	0	0	0	0	0	0	0	0	0.0000	0	NA	0		
							0				0		0							

Details of the shareholders acting as persons in Concert including their Shareholding (No. and %): 0

Details of Shares which remain unclaimed may be given here along with details such as number of shareholders, outstanding shares held in demat/unclaimed suspense account, voting rights which are frozen etc.

#### Note:

- (1) PAN would not be displayed on website of Stock Exchange(s).
- (2) The above format needs to be disclosed along with the names of the shareholders holding 1% or more than 1% of shares of the listed entity. Column no. (XIII) is not applicable in the above format.
- (3) W.r.t. the information pertaining to Depository Receipts, the same may be disclosed in the respective columns to the extent information available and the balance to be disclosed as held by custodian.
- (4) Categorization and disclosure of each shareholder category should be carried out in the order prescribed in the above format. If a shareholder is falling under more than one category, then the same shall be classified in the category falling first in the order prescribed in the above format. Shareholding under any of the categories shall be unique and will not be duplicated under multiple categories.
- (5) Sub-categorization of shares under column no. (XV) will be based on shareholding (no. of shares) under the following sub-categories:
- (i) Shareholders who are represented by a nominee Director on the board of the listed entity or have the right to nominate a representative (i.e. Director) on the board of the listed entity.
- (ii) Shareholders who have entered into shareholder agreement with the listed entity.
- (iii) Shareholders acting as persons in concert with promoters.

	 					i i i i i i i i i i i i i i i i i i i	 				



Satil